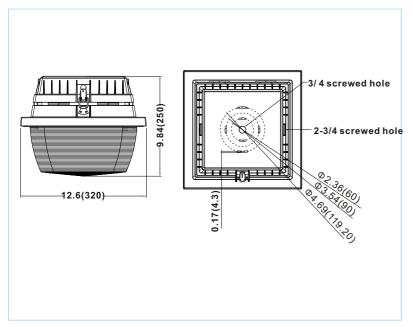
GARAGE LIGHTING YML - MX02 SERIES



Dimensions [Unit: Inch(mm)]



Fixture

- **1.** Die cast aluminum housing and stretched aluminum gearbox with powder for corrosion resistance
- 2. High purity mirror aluminum reflector and highly luminous PC hood maximizes lumen output
- 3. Special designed structure for easy installation and shock resistance
- 4. Optional motion sensor available upon request
- 5. IP Class: IP53

Lamp and Ballast

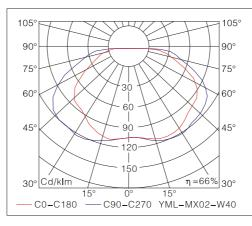
- **1.** 40-100W round type induction lamp with high lumen efficiency, high lumen maintenance, long lifespan, and excellent CRI
- 2. 40-100W electronic ballast with die cast aluminum case features high power factor (>0.96), low energy loss, and long Lifespan

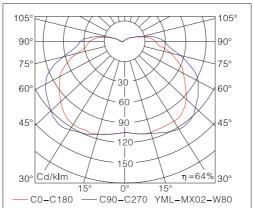
Applications

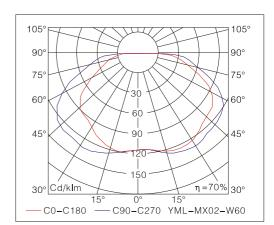
Parking Lots, Garages, Gas Stations, Corridors, Schools, Shopping Malls, etc.

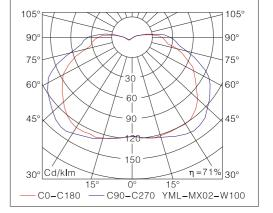
Warning: Disable all power to the luminaire before conducting any maintenance or upgrade activity. Failure to do so will create a hazardous and fatal working environment.

Distribution Curve Flux









Specifications

Model	Lamp	Wattage (W)	Ballast Loss (W)	Voltage (V)	CCT (K)	Ambient Temperature	Installation	Replace HPS Lamp (W)
YML-MX02-W40	WJY40H850W	40	<4	AC:120-277V AC:208-347V	5000	-25 -40℃ -13 -104℉	Roof mount	70
YML-MX02-W60	WJY60H850W	60	<6					100
YML-MX02-W80	WJY80H850W/Z	80	<8					150
YML-MX02-W100	WJY100H850W/Z	100	<10					175-250

Note: The products with CCT 2700-6500K are available upon request